

ETL LISTED JUNCTION BOX FOR 80W/100W/200W LED POWER SUPPLY

DESCRIPTION:

The ETL Listed Junction Box is specifically designed to pair with Outdoor TRIAC Dimmable LED Drivers, offering a secure enclosure for electrical connections. While not waterproof, the pre-drilled holes allow for efficient cable management and easy installation. This junction box is ideal for indoor or sheltered outdoor applications.

FEATURES:

- · Compatible with 80W, 100W, and 200W LED Power Supplies.
- · Pre-drilled holes for convenient wiring access.
- Sturdy and durable construction for long-term use.
- ETL Listed for compliance and safety.
- Designed for indoor and covered outdoor installations.



APPLICATIONS:

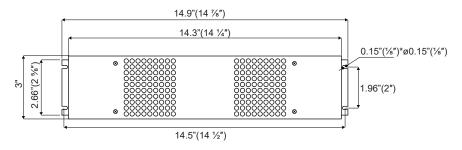
- Electrical enclosures for TRIAC dimmable LED drivers.
- Sheltered outdoor lighting systems.
- · Residential and commercial installations.

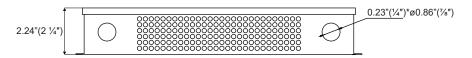
TECHNICAL SPECIFICATIONS:

Knockout Hole for 80W & 100W	0.23"(½")*ø0.86"(7⁄s")
Knockout Hole for 200W	0.27"(½")*ø0.86"(%")
Connection Type	Screw Terminal
Compatibility	80W, 100W and 200W DIM Drivers (Driver not included)
Ingress Protection	Not waterproof; for covered installations only
IP Rating	IP66 (Outdoor use only)

DIMENSIONS:

80W AND 100W



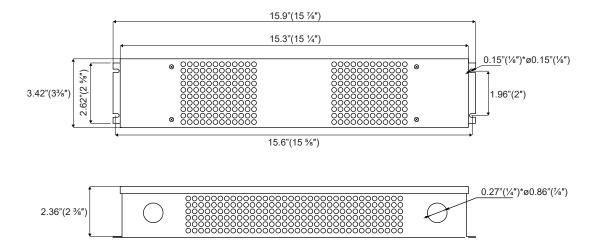




1



200W



COMPATIBLE DRIVER (SOLD SEPARATELY): OUTDOOR TRIAC DIMMABLE LED DRIVER - 12V OR 24V OPTIONS

- SKU: PWR-D-N-80W-12V-OD
 - PWR-D-N-80W-24V-OD
 - PWR-D-N-100W-12V-OD
 - PWR-D-N-100W-24V-OD
 - PWR-D-N-200W-12V-OD
 - PWR-D-N-200W-24V-OD
- Input Voltage: 100-130V AC
- Output Voltage: 12V DC or 24V DC
- Dimmable: Yes
- Outdoor IP66 rated
- Sold Separately

